BEV Used-Car Market Adoption Europe T&E May 2023

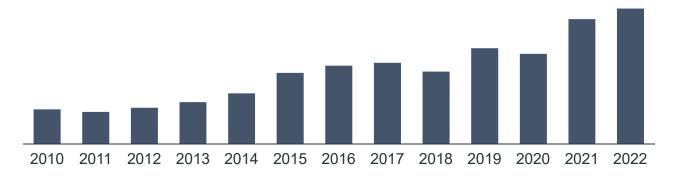


New-car markets: industrial policy drives BEV adoption and compensates for challenges in suitability for daily use



- >80% market share in NO vs. 5% ES¹
- >60k charging stations in NL (market share c. 30%)¹⁾
- ... vs. 36k DE (market share c. 15%)¹⁾

Average Ranges of Newly-Launched BEV Models 2010-2022²⁾



Autovista Group....

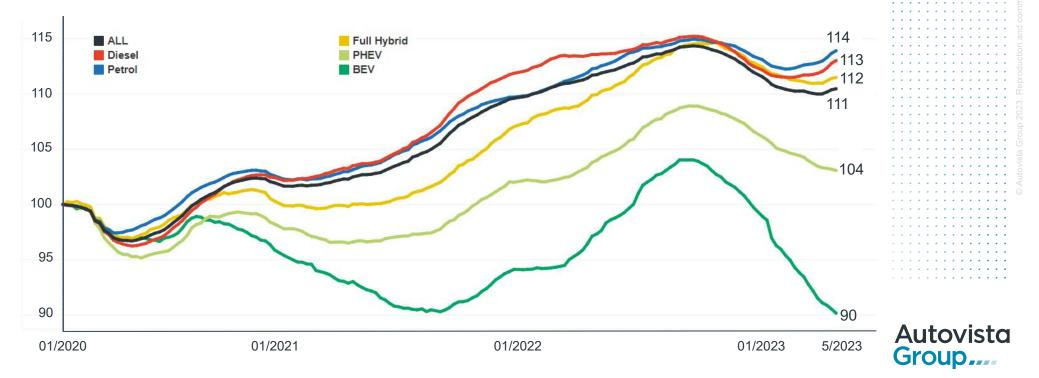
1) Source: EV-volumes, in March 2023

2) Source: Autovista Group; passenger cars; WLTP values; estimated where NEDC available, only: at factor 0.81

2

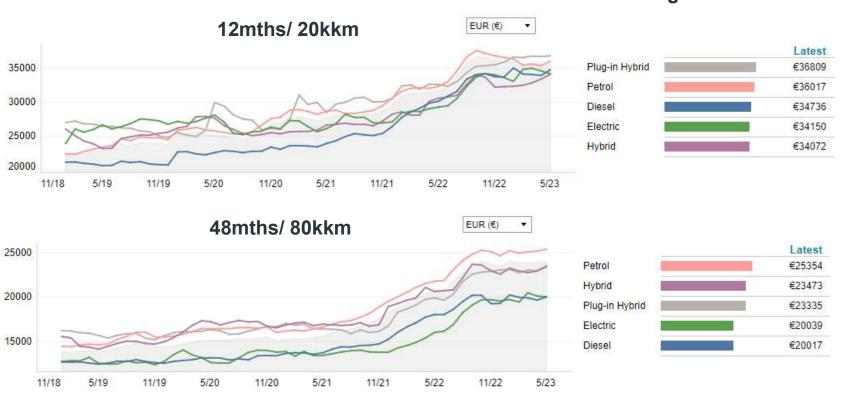
Used-car market: BEVs did not benefit from industrial policy like petrol or diesel technology did





3 Source: Autovista Group

Young used BEVs sell at similar levels as ICE-technology, older BEVs do not



Absolute Residual Values/ Retail in Switzerland – C-Segment

4 Source: Autovista Group Residual Value Intelligence (RVi)

Mass market-compatible BEVs initiate decisive next phase

- Innovators and early adopters have been served; mass market is next; more affordable vehicles in smaller segments are required now
- Government subsidies have been reduced (ongoing) and list prices will come under pressure (Tesla moved first)
- New powerful competition from China will emerge; this will possibly triggers volume and price pressure, in particular for BEVs

		BEV	Petrol
		2023	2023
	Austria	▼-2.8 %	▼-2.2 %
	France	▼-0.5 %	▲ +4.0 %
	Germany	▼-2.0 %	▲ +0.7 %
	Italy	▲ +3.9 %	▲+3.8 %
	Spain	▼-1.4 %	▼-1.8 %
	Switzerland	▼-3.5 %	▼-2.9 %
ĩ	United Kingdom	▼-10.0 %	▼-5.0 %

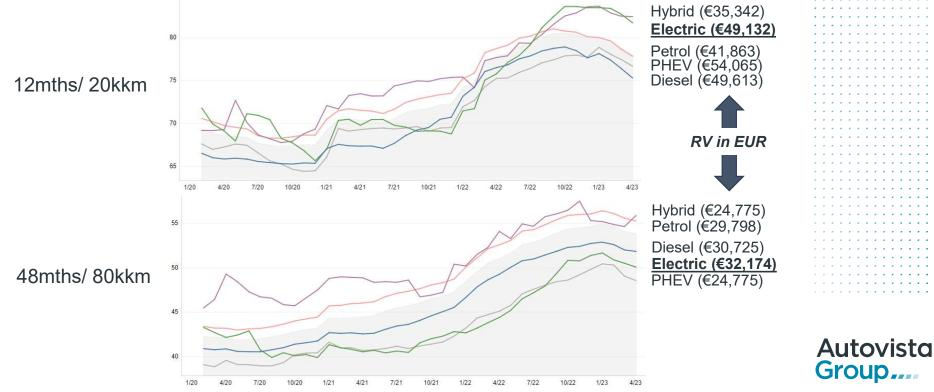
Autovista Group 2023. Reproduction and commercial distribution is strictly prohibit

APPENDIX

. · · · · · · · · · · · · · · · .

Technological advancements in BEV technology boost younger used BEVs and punish older used BEVs (Example: CH)

Retail Residual Values in % by Powertrain Type in Switzerland



7 Source: Autovista Group Residual Value Intelligence (RVi)